

JULY/AUG/SEPT

OCT/NOV/DEC

JAN/FEB/MAR

APR/MAY/JUNE

0

1

0

0

0

0

## MONTHLY MEMBERSHIP PROGRESS REPORT

District 118 T

Results as of: 06/30/2018

24

24

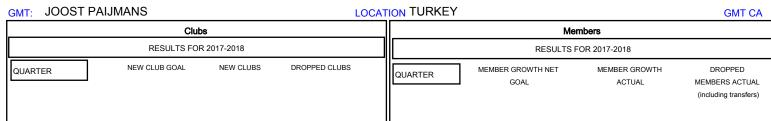
7

138

40

23

45



JULY/AUG/SEPT

OCT/NOV/DEC

JAN/FEB/MAR

APR/MAY/JUNE

0

15

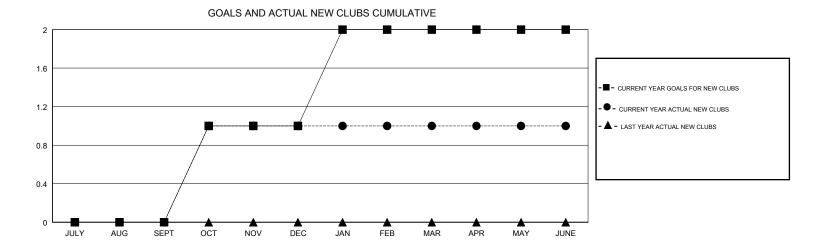
5

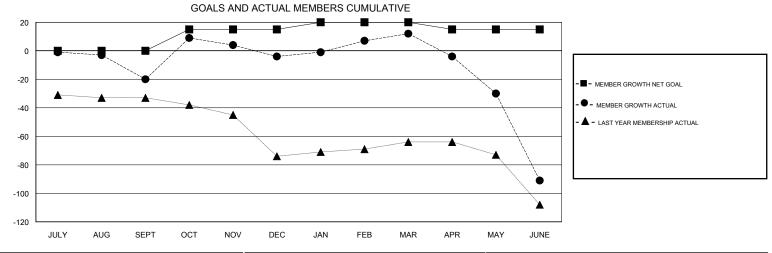
-5

0

0

2





DROPPED CLUBS: 3		26 CLUBS OF 38 ADDED 1 OR MORE NEW MEMBERS	GENDER DISTRIBUTION           MALE         197 (30.50%)           FEMALE         449 (69.50%)	
DROPPED MEMBERS			Women Percentage Fiscal Year Goal: 60%	
DECEASED	5	CLICK HERE FOR CUMULATIVE	TOTAL FAMILY UNIT MEMBERS	0
CLUB CANCELLED	12	MEMBERSHIP DATA		
OTHER	176		FAMILY MEMBERS PAYING HALF DUES	
TOTAL	193			